

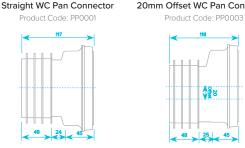
Please note: Save this instruction sheet for future reference IMPORTANT: DO NOT use plumber's putty to seal this fitting

EASI-FIT RIGID WC PAN CONNECTORS

All with 90-107mm inlet (excluding extension with 110mm inlet)

All with 90-110mm outlet

- 1 Prior to installation check WC connector.
- 2 Ensure your WC and outlet pipe are ready for installation.
- 3 For ease of fitting we would recommend using a water based lubricant on both the inlet and outlet rubber seals.
- 4 On completion of installation test in accordance with current British Standard guidelines.

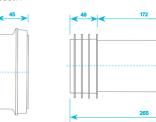


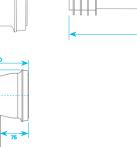
20mm Offset WC Pan Connector

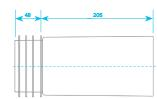
40mm Offset WC Pan Connector Product Code: PP0003/A

14° Angle WC Pan Connector Product Code: PP0001/A

Extended Straight WC Pan Connector Product Code: PP0001/B







Extension WC Pan Connector Product Code: PP0007

* all dimensions in mm

WARNING

We accept no liability for products fitted incorrectly, and where the correct testing procedures have not been used, resulting in the escape of water.

For more information please contact:

VIVA Sanitary Units 1-2 Capitol Trading Park, Kirkby Bank Road Knowsley Industrial Estate, Liverpool, L33 7SY

Tel: 0151 546 0531 Fax: 0151 549 4187 E-mail: sales@vivasanitary.co.uk

SLINKY-FIT FLEXIBLE WC PAN CONNECTORS

All with 90-114mm inlet

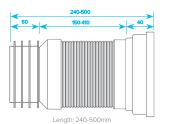
All with 90-110mm outlet

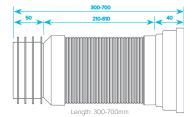
- 1 Prior to installation check WC connector
- 2 Ensure your WC and outlet pipe are ready for installation.
- 3 For ease of fitting we would recommend using a water based lubricant on both the inlet and outlet rubber seals.
- 4 Do not over extend or pull the flexible section off the outlet or inlet connectors. We would recommend extending the connector using the flexible section and not from the outlet or inlet connectors.
- 5 For extended runs we advise the length should be supported firmly to prevent sagging.
- 6 On completion of installation test in accordance with current British Standard guidelines.
- Keep sharp or abrasive materials away from flexible 7 section, and DO NOT use drain rods to clear blockages.



90° Bend WC Pan Connector

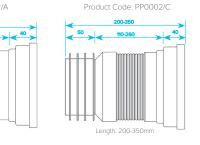
Product Code: PP0005





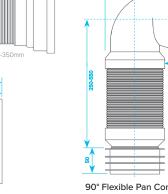
Long Flexible Pan Connector Product Code: PP0002

Mini Flexible Pan Connector

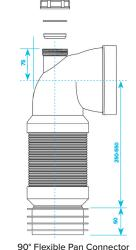


90° Bend WC Pan Connector

(32mm Adapter)



90° Flexible Pan Connector Product Code: PP0002/B Length: 300-600mm

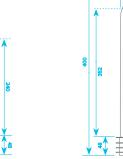


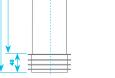
(32mm Adapter) Product Code: PP0002/D Length: 300-600mm



Swan Neck WC Pan Connector

Product Code: PP0006





90° Bend Long Tail WC Pan Connector Product Code: PP0005/B